

Mekano® - Accessories

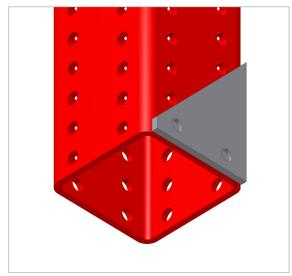
## **INTENDED USE**

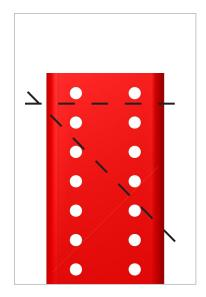
Mekano® CH100-4 must be cut in increments of 25 mm, equally positioned between the holes. The Cutting Jig is used for two angles; for 90° and for 45°.

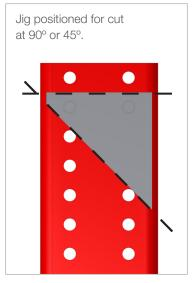
## **INSTRUCTION FOR USE**


Fit the Jig in place and locate the two studs on the back into the holes on the channel. Mark the position of the cut. Remove the Jig. Double check the measurements, then cut.

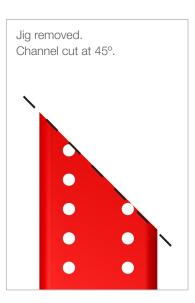












ØI-RD-UG-EN-0108